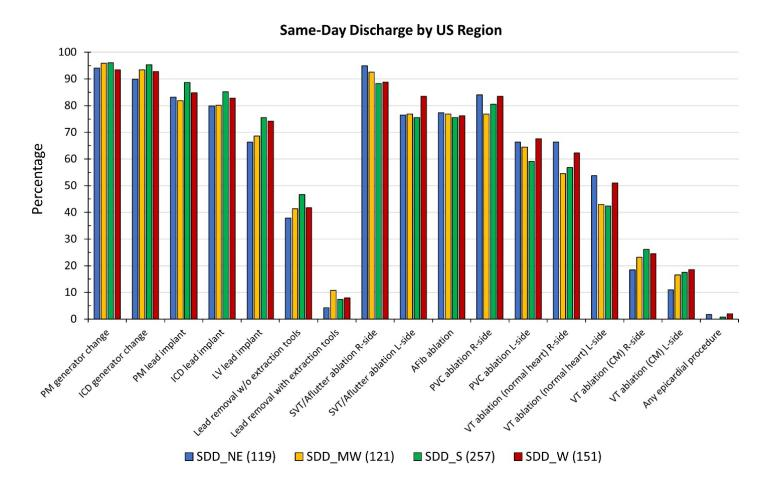
Supplemental Figures

Supplemental Figure 1A-C:

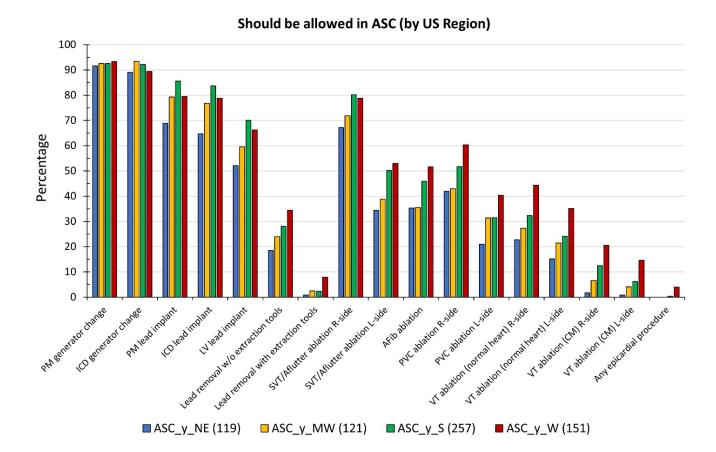
US Responses Analyzed by Region

SDD = Same-Day Discharge; ASC_y = should be allowed in ASC; ASC_n = should not be done in ASC; NE = Northeast; MW = Midwest; S = South; W = West. Total respondents for each question are in parentheses. CM = cardiomyopathy.

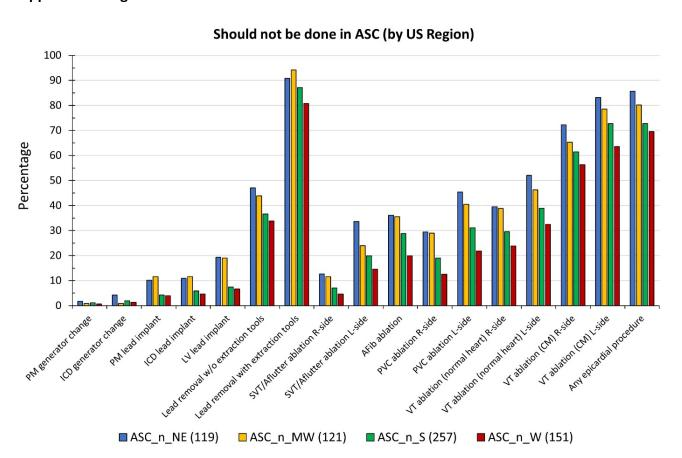
Supplemental Figure 1A



Supplemental Figure 1B



Supplemental Figure 1C

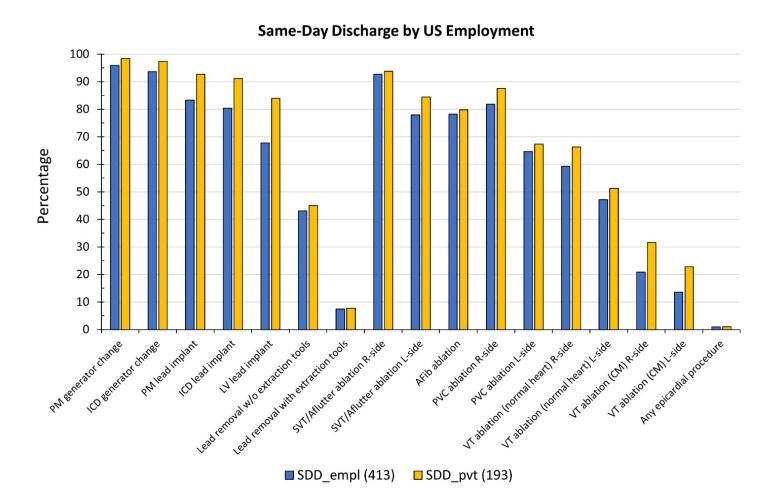


Supplemental Figure 2A-B:

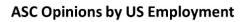
US Responses Analyzed by Employment

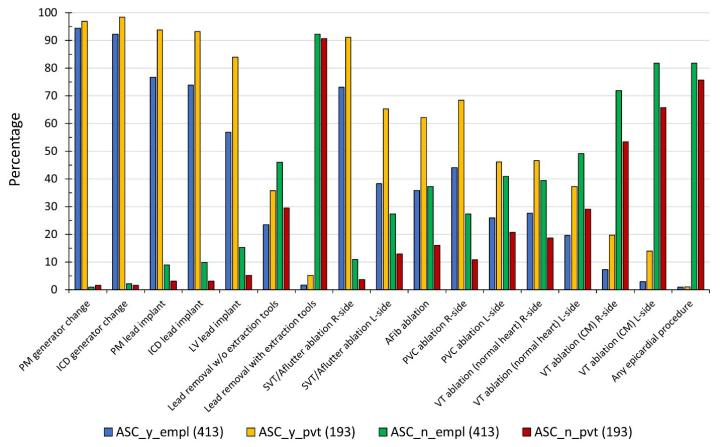
SDD = Same-Day Discharge; ASC_y = should be allowed in ASC; ASC_n = should not be done in ASC; empl = hospital employed; pvt = private practice. Total respondents for each question are in parentheses. CM = cardiomyopathy.

Supplemental Figure 2A



Supplemental Figure 2B





Supplemental Figure 3 Legend:

US Responses Analyzed by Years of Experience

SDD = Same-Day Discharge; ASC_y = should be allowed in ASC; ASC_n = should not be done in ASC; ≤ 10 = up to 10 years' experience; > 10 = more than 10 years' experience. Total respondents for each question are in parentheses. CM = cardiomyopathy.

Supplemental Figure 3

